

# Ka Waihona o ka Na'auao PCS

89-195 Farrington Highway, Wai'anae, Hawaii | Oahu | Charter Schools

**THE STRIVE HI SCHOOL PERFORMANCE REPORT** is an annual snapshot of a school's performance on key indicators of student success. This report shows schools' progress on the Department and Board of Education's Strategic Plan and federally-required indicators under the Every Student Succeeds Act. These results help inform action for teachers, principals, community members, and other stakeholders.



## How are students performing in each subject?

Measures the percent of students meeting the standard/who are proficient on state assessments.

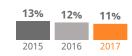
Language Arts

Math

Science









### How are students performing compared to others?

2017

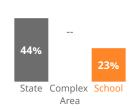
Compares the percent of students meeting the standard/who are proficient on state assessments.

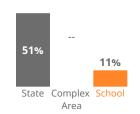
Language Arts

Math

Science









# How are student subgroups performing?

High Needs: English learners, economically disadvantaged, and students receiving Special Education services. Non-High Needs: All other students.

Language Arts

Math

32% 17% 30% 15%

Non-High Needs High Needs Non-High Needs High Needs

Achievement gap:
15 points

Achievement gap:
14 points



of students learning English are on-track to English language proficiency



## How do students' progress compare to their peers'?

The Median Growth Percentile (MGP) shows the relative progress of the average student on state assessments. For example, an MGP of 60 means the average student performance was better than 60% of students that scored similarly on previous state assessments.

English Language Arts 2016: 46 13

41

2016: 44



# How many 3rd & 8th graders read on grade level?

41%

of 3rd graders read near, at, or above grade level

56%

of 8th graders read near, at, or above grade level



# How many students missed 15 or more days of school this year?

2015

2016

2017

2017







State: 13% Complex Area: --



# Do students feel safe at this school?

Measures student responses on the Safety dimension of the School Quality Survey.

How students feel about their safety





Our Students • Our Future • Our Promise

How do you measure how well a school is doing? In our estimation, it's more than scores on high-stakes tests. Schools should show that they are supporting children along the educational pipeline toward college, career, and community readiness. Are our students attending school? Are they graduating? Are they going to college? And how successfully are schools reducing the achievement gap between highneeds and non-high needs students?

The Strive HI Performance System was designed to account for these factors in student success. Initially created in 2013 by a U.S. Department of Education waiver from certain aspects of the former No Child Left Behind Act, Strive HI has been refocused by the goals and priorities of the 2017-2020 Department of Education and Board of Education Strategic Plan, the governing document for the public education system. Our Strategic Plan provides a common foundation of expectations and supports for public education, centering on closing the achievement gap to ensure equity and excellence in our schools.

Learn more at <a href="http://bit.ly/StriveHISystem">http://bit.ly/StriveHISystem</a>

# Ka Waihona o ka Na'auao PCS

89-195 Farrington Highway, Wai'anae, Hawaii | Oahu | Charter Schools

#### **Our Story**

Ka Waihona o ka Na'auao creates socially responsible, resilient and resourceful young men and women, by providing an environment of academic excellence, social confidence and cultural awareness.

Academic Tenet: We are committed to academic development of our school community through high expectations and comprehensive support.

Social Tenet: We are committed to developing social confidence and character within our school community through a clear code of ethics based on our Na Mea Waiwai.

Cultural Tenet: We are committed to honoring the values of our ancestors which will guide our students in building a strong future.

# **The Strategic Plan**

The Strategic Plan describes shared objectives for equity and excellence for every child. To measure progress on the Strategic Plan, we report on key statewide success indicators. These indicators represent the health of public education, focusing on those which have greatest impact on student success, as well as state and federal requirements. They do not comprehensively represent the diverse measures of success valued by our nearly 300 schools. Schools address their unique approach to indicators through their Academic and Financial Plans and charter school contracts. Learn more at http://bit.ly/1WggOrL

#### **About Our School**

Principal | Alvin Na'awao Parker Grades | K-8 808-620-9030 www.kawaihonapcs.org

650

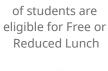
students enrolled



of students are English language learners



of students receive Special Education services





of students receiving Special Education services are in general education classes most of the day



# Ka Waihona o ka Na'auao PCS

89-195 Farrington Highway, Wai'anae, Hawaii | Oahu | Charter Schools

**THE STRIVE HI SCHOOL PERFORMANCE REPORT** is an annual snapshot of a school's performance on key indicators of student success. This report shows schools' progress on the Department and Board of Education's Strategic Plan and federally-required indicators under the Every Student Succeeds Act. These results help inform action for teachers, principals, community members, and other stakeholders.



### How are students performing in each subject?

Measures the percent of students meeting the standard/who are proficient on state assessments.

Language Arts

Math

Science









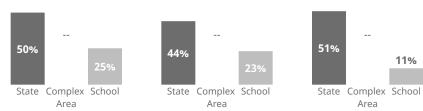
### How are students performing compared to others?

Compares the percent of students meeting the standard/who are proficient on state assessments.

Language Arts

Math

Science





### How are student subgroups performing?

High Needs: English learners, economically disadvantaged, and students receiving Special Education services. Non-High Needs: All other students.

Language Arts		Math	
32%	17%	30%	15%
Non-High Needs	High Needs	Non-High Needs	High Needs
Achievement gap: 15 points		Achievement gap: 14 points	



of students learning English are on-track to English language proficiency



## How do students' progress compare to their peers'?

The Median Growth Percentile (MGP) shows the relative progress of the average student on state assessments. For example, an MGP of 60 means the average student performance was better than 60% of students that scored similarly on previous state assessments.

English Language Arts 2016: 44 Math 2016: 44



# How many 3rd & 8th graders read on grade level?

41%

of 3rd graders read near, at, or above grade level

56%

of 8th graders read near, at, or above grade level



# How many students missed 15 or more days of school this year?

**I this year?**2015 2016 2017 2017

29%

State: 13% Complex Area: --



#### Do students feel safe at this school?

Measures student responses on the Safety dimension of the School Quality Survey.

How students feel about their safety



Our Students • Our Future • Our Promise

How do you measure how well a school is doing? In our estimation, it's more than scores on high-stakes tests.
Schools should show that they are supporting children along the educational pipeline toward college, career, and community readiness. Are our students attending school? Are they graduating? Are they going to college? And how successfully are schools reducing the achievement gap between highneeds and non-high needs

The Strive HI Performance System was designed to account for these factors in student success. Initially created in 2013 by a U.S. Department of Education waiver from certain aspects of the former No Child Left Behind Act, Strive HI has been refocused by the goals and priorities of the 2017-2020 Department of Education and Board of Education Strategic Plan, the governing document for the public education system. Our Strategic Plan provides a common foundation of expectations and supports for public education, centering on closing the achievement gap to ensure equity and excellence in our schools.

Learn more at <a href="http://bit.ly/StriveHISystem">http://bit.ly/StriveHISystem</a>

# Ka Waihona o ka Na'auao PCS

89-195 Farrington Highway, Wai'anae, Hawaii | Oahu | Charter Schools

#### **Our Story**

Ka Waihona o ka Na'auao creates socially responsible, resilient and resourceful young men and women, by providing an environment of academic excellence, social confidence and cultural awareness.

Academic Tenet: We are committed to academic development of our school community through high expectations and comprehensive support.

Social Tenet: We are committed to developing social confidence and character within our school community through a clear code of ethics based on our Na Mea Waiwai.

Cultural Tenet: We are committed to honoring the values of our ancestors which will guide our students in building a strong future.

## The Strategic Plan

The Strategic Plan describes shared objectives for equity and excellence for every child. To measure progress on the Strategic Plan, we report on key statewide success indicators. These indicators represent the health of public education, focusing on those which have greatest impact on student success, as well as state and federal requirements. They do not comprehensively represent the diverse measures of success valued by our nearly 300 schools. Schools address their unique approach to indicators through their Academic and Financial Plans and charter school contracts. Learn more at http://bit.ly/1WggOrL

#### **About Our School**

Principal | Alvin Na'awao Parker Grades | K-8 808-620-9030 www.kawaihonapcs.org

650

students enrolled



of students are English language learners



of students receive Special Education services



of students are eligible for Free or Reduced Lunch



of students receiving Special Education services are in general education classes most of the day