

Ka 'Umeke Kā'eo PCS

222 Desha Avenue, Hilo, Hawaii | Hawaii | Charter Schools

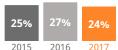
THE STRIVE HI SCHOOL PERFORMANCE REPORT is an annual snapshot of a school's performance on key indicators of student success. This report shows schools' progress on the Department and Board of Education's Strategic Plan and federally-required indicators under the Every Student Succeeds Act. These results help inform action for teachers, principals, community members, and other stakeholders.



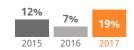
How are students performing in each subject?

Measures the percent of students meeting the standard/who are proficient on state assessments.

Language Arts Math Science







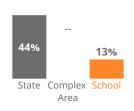


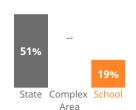
How are students performing compared to others?

Compares the percent of students meeting the standard/who are proficient on state assessments.

Language Arts Math Science









How are student subgroups performing?

High Needs: English learners, economically disadvantaged, and students receiving Special Education services. Non-High Needs: All other students.





of students learning English are on-track to English language proficiency



How do students' progress compare to their peers'?

The Median Growth Percentile (MGP) shows the relative progress of the average student on state assessments. For example, an MGP of 60 means the average student performance was better than 60% of students that scored similarly on previous state assessments.

English Language Arts 2016: 38

61

Math

2016: 49

How many 3rd & 8th graders read on grade level?

of 3rd graders read

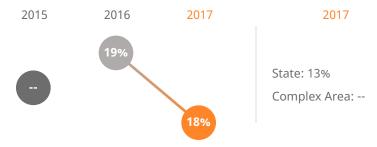
near, at, or above
grade level

of 8th graders read

near, at, or above
grade level



How many students missed 15 or more days of school this year?





Do students feel safe at this school?

Measures student responses on the Safety dimension of the School Quality Survey.

How students feel about their safety



Our Students • Our Future • Our Promise

How do you measure how well a school is doing? In our estimation, it's more than scores on high-stakes tests. Schools should show that they are supporting children along the educational pipeline toward college, career, and community readiness. Are our students attending school? Are they graduating? Are they going to college? And how successfully are schools reducing the achievement gap between highneeds and non-high needs students?

The Strive HI Performance System was designed to account for these factors in student success. Initially created in 2013 by a U.S. Department of Education waiver from certain aspects of the former No Child Left Behind Act, Strive HI has been refocused by the goals and priorities of the 2017-2020 Department of Education and Board of Education Strategic Plan, the governing document for the public education system. Our Strategic Plan provides a common foundation of expectations and supports for public education, centering on closing the achievement gap to ensure equity and excellence in our schools.

Learn more at http://bit.ly/StriveHISystem

Ka 'Umeke Kā'eo PCS

222 Desha Avenue, Hilo, Hawaii | Hawaii | Charter Schools

Our Story

Ka 'Umeke Kā'eo is a Hawaiian language immersion K-12, learning community, where students and their families are safe, nurtured, and challenged. Utilizing Keaukaha as our learning laboratory, students develop environmental literacy skills and a deep connection and understanding of place that will allow them to enrich their communities and take positions of responsibility beyond the boundaries of the school. All members of Ka 'Umeke Kā'eo's learning family are seen as contributing to the success of our students.

Our academically challenging curriculum is aligned with common core standards and centered on a culture of Native Hawaiian language, knowledge, and the Papakū Makawalu methodology. Teachers work collaboratively to ensure a school wide curriculum that promotes an environment of inquiry, communication, collaboration, sustainable innovation, and advances in individual and collective learning.

Instruction at Ka 'Umeke Kā'eo is interdisciplinary with science and the natural environment leading content area studies. Students investigate and analyze environmental issues developing critical thinking skills through observation, problem solving, and reflection. Teachers facilitate student access and use of ancient and modern technologies, allowing them to analyze, synthesize, evaluate, and create new knowledge.

The Strategic Plan

The Strategic Plan describes shared objectives for equity and excellence for every child. To measure progress on the Strategic Plan, we report on key statewide success indicators. These indicators represent the health of public education, focusing on those which have greatest impact on student success, as well as state and federal requirements. They do not comprehensively represent the diverse measures of success valued by our nearly 300 schools. Schools address their unique approach to indicators through their Academic and Financial Plans and charter school contracts. Learn more at http://bit.ly/1WggOrL

About Our School

Principal | Olani Lilly Grades | K-8 808-961-0470 www.kaumeke.org

215

students enrolled



of students are English language learners of students are eligible for Free or Reduced Lunch

of students receive Special Education services of students receiving Special Education services are in general education classes most of the day



Ka 'Umeke Kā'eo PCS

222 Desha Avenue, Hilo, Hawaii | Hawaii | Charter Schools

THE STRIVE HI SCHOOL PERFORMANCE REPORT is an annual snapshot of a school's performance on key indicators of student success. This report shows schools' progress on the Department and Board of Education's Strategic Plan and federally-required indicators under the Every Student Succeeds Act. These results help inform action for teachers, principals, community members, and other stakeholders.



How are students performing in each subject?

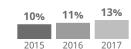
Measures the percent of students meeting the standard/who are proficient on state assessments.

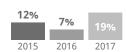
Language Arts

Math

Science









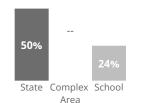
How are students performing compared to others?

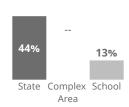
Compares the percent of students meeting the standard/who are proficient on state assessments.

Language Arts

Math

Science









How are student subgroups performing?

High Needs: English learners, economically disadvantaged, and students receiving Special Education services. Non-High Needs: All other students.

Language Arts

Math

18%

Non-High Needs

Achievement gap:
14 points

Math

18%

Non-High Needs

Achievement gap:
9 points



of students learning English are on-track to English language proficiency



How do students' progress compare to their peers'?

The Median Growth Percentile (MGP) shows the relative progress of the average student on state assessments. For example, an MGP of 60 means the average student performance was better than 60% of students that scored similarly on previous state assessments.

English Language Arts 2016: 38 2016: 49

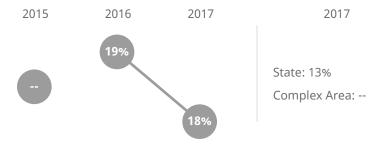


How many 3rd & 8th graders read on grade level?

of 3rd graders read near, at, or above grade level of 8th graders read
near, at, or above
grade level



How many students missed 15 or more days of school this year?





Do students feel safe at this school?

Measures student responses on the Safety dimension of the School Quality Survey.

How students feel about their safety



Our Students • Our Future • Our Promise

How do you measure how well a school is doing? In our estimation, it's more than scores on high-stakes tests.

Schools should show that they are supporting children along the educational pipeline toward college, career, and community readiness. Are our students attending school? Are they graduating? Are they going to college? And how successfully are schools reducing the achievement gap between highneeds and non-high needs

The Strive HI Performance System was designed to account for these factors in student success. Initially created in 2013 by a U.S. Department of Education waiver from certain aspects of the former No Child Left Behind Act, Strive HI has been refocused by the goals and priorities of the 2017-2020 Department of Education and Board of Education Strategic Plan, the governing document for the public education system. Our Strategic Plan provides a common foundation of expectations and supports for public education, centering on closing the achievement gap to ensure equity and excellence in our schools.

Learn more at http://bit.ly/StriveHISystem

Ka 'Umeke Kā'eo PCS

222 Desha Avenue, Hilo, Hawaii | Hawaii | Charter Schools

Our Story

Ka 'Umeke Kā'eo is a Hawaiian language immersion K-12, learning community, where students and their families are safe, nurtured, and challenged. Utilizing Keaukaha as our learning laboratory, students develop environmental literacy skills and a deep connection and understanding of place that will allow them to enrich their communities and take positions of responsibility beyond the boundaries of the school. All members of Ka 'Umeke Kā'eo's learning family are seen as contributing to the success of our students.

Our academically challenging curriculum is aligned with common core standards and centered on a culture of Native Hawaiian language, knowledge, and the Papakū Makawalu methodology. Teachers work collaboratively to ensure a school wide curriculum that promotes an environment of inquiry, communication, collaboration, sustainable innovation, and advances in individual and collective learning.

Instruction at Ka 'Umeke Kā'eo is interdisciplinary with science and the natural environment leading content area studies. Students investigate and analyze environmental issues developing critical thinking skills through observation, problem solving, and reflection. Teachers facilitate student access and use of ancient and modern technologies, allowing them to analyze, synthesize, evaluate, and create new knowledge.

The Strategic Plan

The Strategic Plan describes shared objectives for equity and excellence for every child. To measure progress on the Strategic Plan, we report on key statewide success indicators. These indicators represent the health of public education, focusing on those which have greatest impact on student success, as well as state and federal requirements. They do not comprehensively represent the diverse measures of success valued by our nearly 300 schools. Schools address their unique approach to indicators through their Academic and Financial Plans and charter school contracts. Learn more at http://bit.ly/1WggOrL

About Our School

Principal | Olani Lilly Grades | K-8 808-961-0470 www.kaumeke.org

215

students enrolled



of students are English language learners

of students are eligible for Free or Reduced Lunch

of students receive Special Education services of students receiving Special Education services are in general education classes most of the day