

### **Kamaile Academy PCS**

85-180 Ala Akau Street, Waianae, Hawaii | Oahu | Charter Schools

**THE STRIVE HI SCHOOL PERFORMANCE REPORT** is an annual snapshot of a school's performance on key indicators of student success. This report shows schools' progress on the Department and Board of Education's Strategic Plan and federally-required indicators under the Every Student Succeeds Act. These results help inform action for teachers, principals, community members, and other stakeholders.



#### How are students performing in each subject?

Measures the percent of students meeting the standard/who are proficient on state assessments.

Language Arts Math







Science

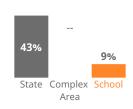


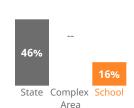
#### How are students performing compared to others?

Compares the percent of students meeting the standard/who are proficient on state assessments.

Language Arts Math Science









#### How are student subgroups performing?

High Needs: English learners, economically disadvantaged, and students receiving Special Education services. Non-High Needs: All other students.

Language Arts		Math	
25%	20%	12%	8%
Non-High Needs	High Needs	Non-High Needs	High Needs
Achievement gap:  5 points		Achievement gap:  4 points	

**20%** 

of students learning English are on-track to English language proficiency



#### How do students' progress compare to their peers'?

The Median Growth Percentile (MGP) shows the relative progress of the average student on state assessments. For example, an MGP of 60 means the average student performance was better than 60% of students that scored similarly on previous state assessments.

English Language Arts 2016: 42

39

Math

2016: 36

### How many students are prepared for transition?

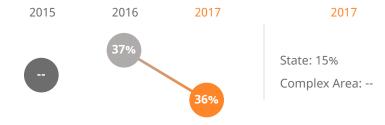
of 3rd graders read near, at, or above grade level - Career & Technical Education program by 12th grade

42% of 8th graders read near, at, or above grade level - 74% of students graduated on-time

of 9th graders are promoted to 10th grade on-time - 45% of students enrolled in postsecondary institutions the fall after graduation



### How many students missed 15 or more days of school this year?





#### Do students feel safe at this school?

Measures student responses on the Safety dimension of the School Quality Survey.

How students feel about their safety



Our Students • Our Future • Our Promise

How do you measure how well a school is doing? In our estimation, it's more than scores on high-stakes tests. Schools should show that they are supporting children along the educational pipeline toward college, career, and community readiness. Are our students attending school? Are they graduating? Are they going to college? And how successfully are schools reducing the achievement gap between highneeds and non-high needs students?

The Strive HI Performance System was designed to account for these factors in student success. Initially created in 2013 by a U.S. Department of Education waiver from certain aspects of the former No Child Left Behind Act, Strive HI has been refocused by the goals and priorities of the 2017-2020 Department of Education and Board of Education Strategic Plan, the governing document for the public education system. Our Strategic Plan provides a common foundation of expectations and supports for public education, centering on closing the achievement gap to ensure equity and excellence in our schools.

Learn more at <a href="http://bit.ly/StriveHISystem">http://bit.ly/StriveHISystem</a>

# **Kamaile Academy PCS**

85-180 Ala Akau Street, Waianae, Hawaii | Oahu | Charter Schools

#### **Our Story**

The school community at Kamaile Academy believes that this school must foster in each child, from pre-school through 12th grade, an intrinsic drive toward achievement and betterment, enabling youth to be become self-directed learners. Throughout this process of growth, the school also seeks to instill in each child a self-awareness of her or his own academic, social, emotional, and physical growth. In a community that has experienced years of academic underachievement, college-readiness has become the clear marker by which teachers, staff, and families will measure the school's success.

While all of these are noble goals, there are daunting challenges in the community. Rather than trying to separate the child from this environment, the school looks to develop the ability of students to embrace the obstacles in life as opportunities for growth. In this way, each child experiences the pride that comes with perseverance and eventual success.

All the while, Kamaile Academy promotes the strength and support that can be found in family and community. Keeping with the metaphor, the hope is to see students follow the path of the traditional Polynesian navigators—disciplined training, cooperation with a crew, and respect for one's roots enabling one to cross oceans of great struggle toward new lands of discovery.

#### The Strategic Plan

The Strategic Plan describes shared objectives for equity and excellence for every child. To measure progress on the Strategic Plan, we report on key statewide success indicators. These indicators represent the health of public education, focusing on those which have greatest impact on student success, as well as state and federal requirements. They do not comprehensively represent the diverse measures of success valued by our nearly 300 schools. Schools address their unique approach to indicators through their Academic and Financial Plans and charter school contracts. Learn more at http://bit.ly/1WggOrL

#### **About Our School**

Principal | Anna Winslow Grades | K-12 808-697-7110 www.kamaile-academy.org

887

students enrolled



of students are English language learners



of students receive Special Education services



of students are eligible for Free or Reduced Lunch



of students receiving Special Education services are in general education classes most of the day



## Kamaile Academy PCS

85-180 Ala Akau Street, Waianae, Hawaii | Oahu | Charter Schools

**THE STRIVE HI SCHOOL PERFORMANCE REPORT** is an annual snapshot of a school's performance on key indicators of student success. This report shows schools' progress on the Department and Board of Education's Strategic Plan and federally-required indicators under the Every Student Succeeds Act. These results help inform action for teachers, principals, community members, and other stakeholders.



#### How are students performing in each subject?

Measures the percent of students meeting the standard/who are proficient on state assessments.

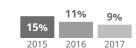
Language Arts

Math

Science











#### How are students performing compared to others?

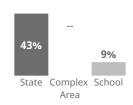
Compares the percent of students meeting the standard/who are proficient on state assessments.

Language Arts

Math

Science









#### How are student subgroups performing?

High Needs: English learners, economically disadvantaged, and students receiving Special Education services. Non-High Needs: All other students.

Language Arts Math 25% 12% 8% Non-High Needs High Needs Non-High Needs High Needs Achievement gap: Achievement gap: 5 points 4 points



of students learning English are on-track to English language proficiency



#### How do students' progress compare to their peers'?

The Median Growth Percentile (MGP) shows the relative progress of the average student on state assessments. For example, an MGP of 60 means the average student performance was better than 60% of students that scored similarly on previous state assessments.

Language Arts 39

2016: 36

### How many students are prepared for transition?

of 3rd graders read near, at, of students completed a or above grade level Career & Technical Education program by 12th grade of 8th graders read near, at, of students graduated or above grade level on-time of 9th graders are promoted of students enrolled in to 10th grade on-time postsecondary institutions the fall after graduation



### How many students missed 15 or more days of school this year?

2015 2016 2017 2017 State: 15% Complex Area: --



#### Do students feel safe at this school?

Measures student responses on the Safety dimension of the School Quality Survey.

How students feel about their safety



Our Students • Our Future • Our Promise

How do you measure how well a school is doing? In our estimation, it's more than scores on high-stakes tests.

Schools should show that they are supporting children along the educational pipeline toward college, career, and community readiness. Are our students attending school? Are they graduating? Are they going to college? And how successfully are schools reducing the achievement gap between highneeds and non-high needs

The Strive HI Performance System was designed to account for these factors in student success. Initially created in 2013 by a U.S. Department of Education waiver from certain aspects of the former No Child Left Behind Act, Strive HI has been refocused by the goals and priorities of the 2017-2020 Department of Education and Board of Education Strategic Plan, the governing document for the public education system. Our Strategic Plan provides a common foundation of expectations and supports for public education, centering on closing the achievement gap to ensure equity and excellence in our schools.

Learn more at <a href="http://bit.ly/StriveHISystem">http://bit.ly/StriveHISystem</a>

# **Kamaile Academy PCS**

85-180 Ala Akau Street, Waianae, Hawaii | Oahu | Charter Schools

#### **Our Story**

The school community at Kamaile Academy believes that this school must foster in each child, from pre-school through 12th grade, an intrinsic drive toward achievement and betterment, enabling youth to be become self-directed learners. Throughout this process of growth, the school also seeks to instill in each child a self-awareness of her or his own academic, social, emotional, and physical growth. In a community that has experienced years of academic underachievement, college-readiness has become the clear marker by which teachers, staff, and families will measure the school's success.

While all of these are noble goals, there are daunting challenges in the community. Rather than trying to separate the child from this environment, the school looks to develop the ability of students to embrace the obstacles in life as opportunities for growth. In this way, each child experiences the pride that comes with perseverance and eventual success.

All the while, Kamaile Academy promotes the strength and support that can be found in family and community. Keeping with the metaphor, the hope is to see students follow the path of the traditional Polynesian navigators—disciplined training, cooperation with a crew, and respect for one's roots enabling one to cross oceans of great struggle toward new lands of discovery.

#### The Strategic Plan

The Strategic Plan describes shared objectives for equity and excellence for every child. To measure progress on the Strategic Plan, we report on key statewide success indicators. These indicators represent the health of public education, focusing on those which have greatest impact on student success, as well as state and federal requirements. They do not comprehensively represent the diverse measures of success valued by our nearly 300 schools. Schools address their unique approach to indicators through their Academic and Financial Plans and charter school contracts. Learn more at http://bit.ly/1WggOrL

#### **About Our School**

Principal | Anna Winslow Grades | K-12 808-697-7110 www.kamaile-academy.org

887

students enrolled



of students are English language learners



of students receive Special Education services



Reduced Lunch



of students receiving Special Education services are in general education classes most of the day