

Hawai'i Technology Academy PCS

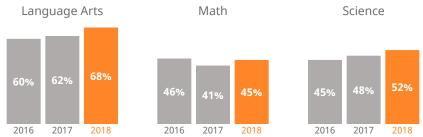
94-450 Mokuola Street, Suite 200, Waipahu, Hawaii | Statewide | Charter Schools

THE STRIVE HI SCHOOL PERFORMANCE REPORT is an annual snapshot of a school's performance on key indicators of student success. This report shows schools' progress on the Department and Board of Education's Strategic Plan and federally-required indicators under the Every Student Succeeds Act. These results help inform action for teachers, principals, community members, and other stakeholders.



How are students performing in each subject?

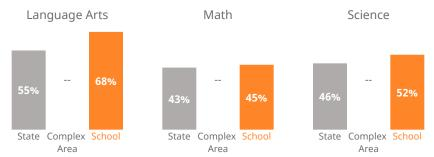
Measures the percent of students meeting the standard/who are proficient on state assessments.





How are students performing compared to others?

Compares the percent of students meeting the standard/who are proficient on state assessments.





How are student subgroups performing?

High Needs: English learners, economically disadvantaged, and students receiving Special Education services. Non-High Needs: All other students.

Language Arts		Math		
74%	56%	51%	32%	
Non-High Needs	High Needs	Non-High Needs	High Needs	
Achievement gap: 18 points		Achievement gap: 19 points		

of students learning English are on-track to English language proficiency



How are students' academic progress measured?

The Smarter Balanced test shows the relative progress of the average student on state assessments using a Median Growth Percentile (MGP). HSA-Alt & KĀ'EO tests show the percent of students making academic growth each year.

Smarter Balanced		HSA-Alt & K'EO		
56	46			
Language Arts	Math	Language Arts	Math	



How many students are prepared for transition?

83%	of <mark>3rd graders</mark> read near, at, or above grade level		of students completed a Career & Technical Education program by 12th grade
92%	of <mark>8th graders</mark> read near, at, or above grade level	83%	of students graduated on-time
96%	of 9th graders are promoted to 10th grade on-time	57%	of students enrolled in postsecondary institutions the fall after graduation



How many students missed 15 or more days of school this year?





How do students feel about their school?

Measures percent of students reporting positive school climate as measured by the Tripod Student Perception Survey.

of students feel positively about their school



How do you measure how well a school is doing? In our estimation, it's more than scores on high-stakes tests. Schools should show that they are supporting children along the educational pipeline toward college, career, and community readiness. Are our students attending school? Are they graduating? Are they going to college? And how successfully are schools reducing the achievement gap between high-needs and non-high needs students?

The Strive HI Performance System was designed to account for these factors in student success. Initially created in 2013 by a U.S. **Department of Education** waiver from certain aspects of the former No Child Left Behind Act, Strive HI has been refocused by the goals and priorities of the 2017-2020 Department of Education and Board of Education Strategic Plan, the governing document for the public education system.

Learn more at http://bit.ly/StriveHISystem

Hawai'i Technology Academy PCS

94-450 Mokuola Street, Suite 200, Waipahu, Hawaii | Statewide | Charter Schools

Our Story

Hawaii Technology Academy (HTA) is a tuition-free, WASC accredited, public charter school. Serving more than 1,000 students in Learning Centers across four islands (Hawaii Island, Kauai, Maui and Oahu), HTA is Hawaii's largest statewide public charter school.

HTA is on the leading edge of blended learning at the K-12 level, providing students with a combination of face-to-face instruction, virtual instruction and independent learning. Partnering with Learning Coaches, HTA students have access to certified educators who support them in their academic, technological and social development. HTA's highly qualified teachers design and deliver innovative, project based, Common Core aligned curriculum in face-to-face classrooms and virtual learning platforms. HTA's blended learning model allows for a true parent-teacher partnership in the education of children.

At HTA, "we empower students to succeed through our blended learning experience – face-to-face, virtual and independent." HTA is "a community embracing the challenges of today and the opportunities of tomorrow."

About Our School

Principal | Leigh Fitzgerald Grades | K-12 808-676-5444 hi.myhta.org

1,111

students enrolled



of students are English language learners



of students receive Special Education services



of students are eligible for Free or Reduced Lunch



of students receiving Special Education services are in general education classes most of the day



Hawai'i Technology Academy PCS

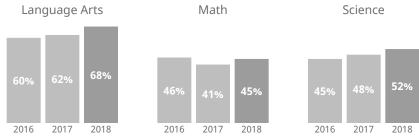
94-450 Mokuola Street, Suite 200, Waipahu, Hawaii | Statewide | Charter Schools

THE STRIVE HI SCHOOL PERFORMANCE REPORT is an annual snapshot of a school's performance on key indicators of student success. This report shows schools' progress on the Department and Board of Education's Strategic Plan and federally-required indicators under the Every Student Succeeds Act. These results help inform action for teachers, principals, community members, and other stakeholders.



How are students performing in each subject?

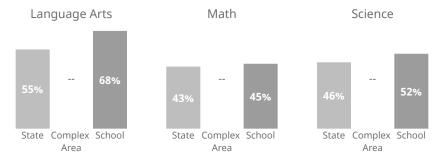
Measures the percent of students meeting the standard/who are proficient on state assessments.





How are students performing compared to others?

Compares the percent of students meeting the standard/who are proficient on state assessments.





How are student subgroups performing?

High Needs: English learners, economically disadvantaged, and students receiving Special Education services. Non-High Needs: All other students.

Language Arts		Math		
74%	56%	51%	32%	
Non-High Needs	High Needs	Non-High Needs	High Needs	
Achievement gap: 18 points		Achievement gap: 19 points		

of students learning English are on-track to English language proficiency



How are students' academic progress measured?

The Smarter Balanced test shows the relative progress of the average student on state assessments using a Median Growth Percentile (MGP). HSA-Alt & KĀ'EO tests show the percent of students making academic growth each year.

Smarter Balanced		HSA-Alt & KĀ'EO		
56	46			
Language Arts	Math	Language Arts	Math	

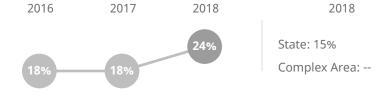


How many students are prepared for transition?

83%	of 3rd graders read near, at, or above grade level		of students completed a Career & Technical Education program by 12th grade
92%	of 8th graders read near, at, or above grade level	83%	of students graduated on-time
96%	of 9th graders are promoted to 10th grade on-time	57%	of students enrolled in postsecondary institutions the fall after graduation



How many students missed 15 or more days of school this year?





How do students feel about their school?

Measures percent of students reporting positive school climate as measured by the Tripod Student Perception Survey.

86% of students feel positively about their school



How do you measure how well a school is doing? In our estimation, it's more than scores on high-stakes tests. Schools should show that they are supporting children along the educational pipeline toward college, career, and community readiness. Are our students attending school? Are they graduating? Are they going to college? And how successfully are schools reducing the achievement gap between high-needs and non-high needs

The Strive HI Performance System was designed to account for these factors in student success. Initially created in 2013 by a U.S. Department of Education waiver from certain aspects of the former No Child Left Behind Act, Strive HI has been refocused by the goals and priorities of the 2017-2020 Department of Education and Board of Education Strategic Plan, the governing document for the public education system.

Learn more at http://bit.ly/StriveHISystem

Hawai'i Technology Academy PCS

94-450 Mokuola Street, Suite 200, Waipahu, Hawaii | Statewide | Charter Schools

Our Story

Hawaii Technology Academy (HTA) is a tuition-free, WASC accredited, public charter school. Serving more than 1,000 students in Learning Centers across four islands (Hawaii Island, Kauai, Maui and Oahu), HTA is Hawaii's largest statewide public charter school.

HTA is on the leading edge of blended learning at the K-12 level, providing students with a combination of face-to-face instruction, virtual instruction and independent learning. Partnering with Learning Coaches, HTA students have access to certified educators who support them in their academic, technological and social development. HTA's highly qualified teachers design and deliver innovative, project based, Common Core aligned curriculum in face-to-face classrooms and virtual learning platforms. HTA's blended learning model allows for a true parent-teacher partnership in the education of children.

At HTA, "we empower students to succeed through our blended learning experience – face-to-face, virtual and independent." HTA is "a community embracing the challenges of today and the opportunities of tomorrow."

About Our School

Principal | Leigh Fitzgerald Grades | K-12 808-676-5444 hi.myhta.org

1,111

students enrolled



of students are English language learners



of students are eligible for Free or Reduced Lunch



of students receive Special Education services



of students receiving Special Education services are in general education classes most of the day