### Hakipu'u Learning Center PCS

45-720 Keaahala Road | Oahu | Charter Schools

**THE STRIVE HI SCHOOL PERFORMANCE REPORT** is an annual snapshot of a school's performance on key indicators of student success. This report shows schools' progress on the Department and Board of Education's Strategic Plan and federally-required indicators under the Every Student Succeeds Act. These results help inform action for teachers, principals, community members, and other stakeholders.

\* **IMPORTANT:** Due to COVID-19, Hawaii public schools were waived from statewide testing by the U.S. Department of Education. As a result, a number of test-derived results are not available for 2020. Therefore (1) school proficiency rates along with complex area and state proficiency averages, (2) achievement gaps, (3) academic growth, and (4) third and eighth grade literacy are not reported.

\*\* 2020 chronic absenteeism is based on absences only through the end of the third quarter (3/13/20). As such, the rate is not directly comparable with 2019 or 2018 which was based on absences through May 1 of each school year.



#### How are students performing in each subject?

Measures the percent of students meeting the standard/who are proficient on state assessments.

Language Arts	Μ	ath	2	Science	
*	4% 6	*		*	
21% 24%   2018 2019 2020		019 2020	2018	2019 202	0



### How are students performing compared to others?

Compares the percent of students meeting the standard/who are proficient on state assessments.

Language Arts	Math	Science
*	*	*



### How are student subgroups performing?

High Needs: English learners, economically disadvantaged, and students receiving Special Education services. Non-High Needs: All other students.

Languag	je Arts	Ma	th	
*	*	*	*	of
Non-High Needs	High Needs	Non-High Needs	High Needs	Er

of students learning English are <mark>on-track</mark> to English language proficiency

### How are students' academic progress measured?

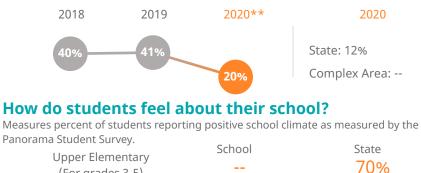
The Smarter Balanced test shows the relative progress of the average student on state assessments using a Median Growth Percentile (MGP). HSA-Alt &  $K\bar{A}$ 'EO tests show the percent of students making academic growth each year.

Smarter Ba	lanced	HSA-Alt	*	*
*	*		Language Arts	Math
Language Arts	Math	K'EO	* Language Arts	* Math

### How many students are prepared for transition?

*	of <mark>3rd graders</mark> read near, at, or above grade level		of students completed a Career & Technical Education program by 12th grade
*	of <mark>8th graders</mark> read near, at, or above grade level	41%	of students <mark>graduated</mark> on-time
	of 9th graders are <mark>promoted</mark> to 10th grade on-time		of students enrolled in postsecondary institutions the fall after graduation

### How many students missed 15 or more days of school this year?



56%

(For grades 3-5)	
Secondary	
For grades 6-12)	

59%

**STRÖVE HI** Our Students • Our Future • Our Promise

How do you measure how well a school is doing? In our estimation, it's more than scores on high-stakes tests. Schools should show that they are supporting children along the educational pipeline toward college, career, and community readiness. Are our students attending school? Are they graduating? Are they going to college? And how successfully are schools reducing the achievement gap between high-needs and non-high needs students?

The Strive HI Performance System was designed to account for these factors in student success. Initially created in 2013 by a U.S. **Department of Education** waiver from certain aspects of the former No Child Left Behind Act, Strive HI has been refocused by the goals and priorities of the 2017-2020 Department of Education and Board of Education Strategic Plan, the governing document for the public education system.

Learn more at <u>http://bit.ly/StriveHISystem</u>

# Hakipu'u Learning Center PCS

45-720 Keaahala Road | Oahu | Charter Schools

### **Our Story**

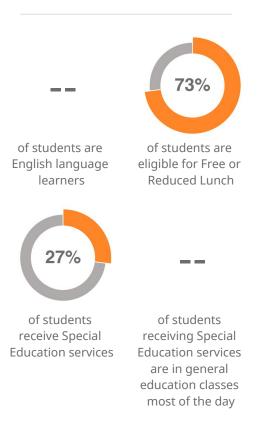
Hakipu'u Learning Center (HLC) is a multi-generational learning center infused with the Hawaiian core values. HLC works with and within the community to develop leaders and advocates; to expand knowledge, skills, aptitudes, and self-confidence; to level the playing field for success; to give families choices; and to host learning educational opportunities for students from early childhood through 12th grade, for families, and for the community at large.

HLC learners exemplify: a) Tke Maoli - Knows and practices the culture, values, and language; demonstrates deep knowledge and insight with Koʻolau as the piko extending/connecting to the broader global community; b) Makaukau- Is prepared and ready for life; is equipped with foundational academic knowledge and life skills; applies these skills as a contributing member of a local, national, and global society; c) Malama - Demonstrates/has kuleana for self/others; is a positive leader for 'ohana and community (locally, nationally, and globally); practices malama 'aina; d) Ulu Mau -Is prepared for, demonstrates, and values life-long learning toward continuous growth; and e) Ha'aheo - Demonstrates a sense of positive self-esteem, responsibility, and pride in the HLC community from a foundation of humility.

#### **About Our School**

Principal | Michael Nakasato Grades | 4-12 808-235-9155 <u>www.hakipuu.org</u>

> 55 students enrolled



# Hakipu'u Learning Center PCS

45-720 Keaahala Road | Oahu | Charter Schools

THE STRIVE HI SCHOOL PERFORMANCE REPORT is an annual snapshot of a school's performance on key indicators of student success. This report shows schools' progress on the Department and Board of Education's Strategic Plan and federally-required indicators under the Every Student Succeeds Act. These results help inform action for teachers, principals, community members, and other stakeholders.

\* IMPORTANT: Due to COVID-19, Hawaii public schools were waived from statewide testing by the U.S. Department of Education. As a result, a number of test-derived results are not available for 2020. Therefore (1) school proficiency rates along with complex area and state proficiency averages, (2) achievement gaps, (3) academic growth, and (4) third and eighth grade literacy are not reported.

\*\* 2020 chronic absenteeism is based on absences only through the end of the third quarter (3/13/20). As such, the rate is not directly comparable with 2019 or 2018 which was based on absences through May 1 of each school year.



### How are students performing in each subject?

Measures the percent of students meeting the standard/who are proficient on state assessments.

Languag	e Arts		Math			Science	ò
240	*	4%	6%	*			*
21% 24%   2018 2019		2018	2019	2020	2018	2019	2020



### How are students performing compared to others?

Compares the percent of students meeting the standard/who are proficient on state assessments.

Language Arts	Math	Science
*	*	*



### How are student subgroups performing? High Needs: English learners, economically disadvantaged, and students receiving Special Education services. Non-High Needs: All other students. Language Arts Math

×	*	*	*
Non-High Needs	High Needs	Non-High Needs	High Needs

of students learning English are on-track to English language proficiency

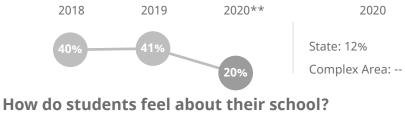
### How are students' academic progress measured?

The Smarter Balanced test shows the relative progress of the average student on state assessments using a Median Growth Percentile (MGP). HSA-Alt & KĀ'EO tests show the percent of students making academic growth each year.

Smarter Balanced		HSA-Alt	*	*
*	*	110, 17 110	Language Arts	Math
Language Arts	Math	K'EO	*	*
201.900.907.00			Language Arts	Math
How many students are prepared for transition?				on?

	· ·		
*	of 3rd graders read near, at, or above grade level		of students completed a Career & Technical Education program by 12th grade
*	of 8th graders read near, at, or above grade level	41%	of students graduated on-time
	of 9th graders are promoted to 10th grade on-time		of students enrolled in postsecondary institutions the fall after graduation





### Measures percent of students reporting positive school climate as measured by the

	ang positive series and		
Panorama Student Survey.	School	State	
Upper Elementary	301001		
(For grades 3-5)		70%	
Secondary (For grades 6-12)	56%	59%	



How do you measure how well a school is doing? In our estimation, it's more than scores on high-stakes tests. Schools should show that they are supporting children along the educational pipeline toward college, career, and community readiness. Are our students attending school? Are they graduating? Are they going to college? And how successfully are schools reducing the achievement gap between high-needs and non-high needs students?

The Strive HI Performance System was designed to account for these factors in student success. Initially created in 2013 by a U.S. Department of Education waiver from certain aspects of the former No Child Left Behind Act, Strive HI has been refocused by the goals and priorities of the 2017-2020 Department of Education and Board of Education Strategic Plan, the governing document for the public education system.

Learn more at <a href="http://bit.ly/StriveHISystem">http://bit.ly/StriveHISystem</a>

# Hakipu'u Learning Center PCS

45-720 Keaahala Road | Oahu | Charter Schools

### **Our Story**

Hakipu'u Learning Center (HLC) is a multi-generational learning center infused with the Hawaiian core values. HLC works with and within the community to develop leaders and advocates; to expand knowledge, skills, aptitudes, and self-confidence; to level the playing field for success; to give families choices; and to host learning educational opportunities for students from early childhood through 12th grade, for families, and for the community at large.

HLC learners exemplify: a) Tke Maoli - Knows and practices the culture, values, and language; demonstrates deep knowledge and insight with Koʻolau as the piko extending/connecting to the broader global community; b) Makaukau- Is prepared and ready for life; is equipped with foundational academic knowledge and life skills; applies these skills as a contributing member of a local, national, and global society; c) Malama - Demonstrates/has kuleana for self/others; is a positive leader for 'ohana and community (locally, nationally, and globally); practices malama 'aina; d) Ulu Mau -Is prepared for, demonstrates, and values life-long learning toward continuous growth; and e) Ha'aheo - Demonstrates a sense of positive self-esteem, responsibility, and pride in the HLC community from a foundation of humility.

#### **About Our School**

Principal | Michael Nakasato Grades | 4-12 808-235-9155 <u>www.hakipuu.org</u>

> 55 students enrolled

