

Hakipu'u Learning Center PCS

45-720 Keaahala Road, Kaneohe, Hawaii | Oahu | Charter Schools

THE STRIVE HI SCHOOL PERFORMANCE REPORT is an annual snapshot of a school's performance on key indicators of student success. This report shows schools' progress on the Department and Board of Education's Strategic Plan and federally-required indicators under the Every Student Succeeds Act. These results help inform action for teachers, principals, community members, and other stakeholders.



How are students performing in each subject?

Measures the percent of students meeting the standard/who are proficient on state assessments.

Language Arts Math Science

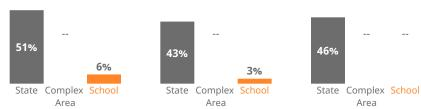




How are students performing compared to others?

Compares the percent of students meeting the standard/who are proficient on state assessments.

Language Arts Math Science





How are student subgroups performing?

High Needs: English learners, economically disadvantaged, and students receiving Special Education services. Non-High Needs: All other students.





of students learning English are on-track to English language proficiency



How do students' progress compare to their peers'?

The Median Growth Percentile (MGP) shows the relative progress of the average student on state assessments. For example, an MGP of 60 means the average student performance was better than 60% of students that scored similarly on previous state assessments.

English Language Arts 2016: 20

Math

25

2016: 25



How many students are prepared for transition?

of 3rd graders read near, at, or above grade level --- of 8th graders read near, at, or above grade level --- of 8th graders read near, at, or above grade level --- of students completed a Career & Technical Education program by 12th grade of students graduated on-time

of 9th graders are promoted to 10th grade on-time

of students enrolled in postsecondary institutions the fall after graduation



How many students missed 15 or more days of school this year?

2015 2016 2017 2017

-- State: 15%

Complex Area: --



Do students feel safe at this school?

Measures student responses on the Safety dimension of the School Quality Survey.

How students feel about their safety



How do you measure how well a school is doing? In our estimation, it's more than scores on high-stakes tests. Schools should show that they are supporting children along the educational pipeline toward college, career, and community readiness. Are our students attending school? Are they graduating? Are they going to college? And how successfully are schools reducing the achievement gap between highneeds and non-high needs

students?

The Strive HI Performance System was designed to account for these factors in student success. Initially created in 2013 by a U.S. Department of Education waiver from certain aspects of the former No Child Left Behind Act, Strive HI has been refocused by the goals and priorities of the 2017-2020 Department of Education and Board of Education Strategic Plan, the governing document for the public education system. Our Strategic Plan provides a common foundation of expectations and supports for public education, centering on closing the achievement gap to ensure equity and excellence in our schools.

Learn more at http://bit.ly/StriveHISystem

Hakipu'u Learning Center PCS

45-720 Keaahala Road, Kaneohe, Hawaii | Oahu | Charter Schools

Our Story

Hakipu'u Learning Center (HLC) is a multi-generational learning center infused with the Hawaiian core values. HLC works with and within the community to develop leaders and advocates; to expand knowledge, skills, aptitudes, and self-confidence; to level the playing field for success; to give families choices; and to host learning educational opportunities for students from early childhood through 12th grade, for families, and for the community at large.

HLC learners exemplify: a) 'Ike Maoli - Knows and practices the culture, values, and language; demonstrates deep knowledge and insight with Ko'olau as the piko extending/connecting to the broader global community; b) Mākaukau- Is prepared and ready for life; is equipped with foundational academic knowledge and life skills; applies these skills as a contributing member of a local, national, and global society; c) Mālama - Demonstrates/has kuleana for self/others; is a positive leader for 'ohana and community (locally, nationally, and globally); practices mālama 'āina; d) Ulu Mau - Is prepared for, demonstrates, and values life-long learning toward continuous growth; and e) Ha'aheo - Demonstrates a sense of positive self-esteem, responsibility, and pride in the HLC community from a foundation of humility.

The Strategic Plan

The Strategic Plan describes shared objectives for equity and excellence for every child. To measure progress on the Strategic Plan, we report on key statewide success indicators. These indicators represent the health of public education, focusing on those which have greatest impact on student success, as well as state and federal requirements. They do not comprehensively represent the diverse measures of success valued by our nearly 300 schools. Schools address their unique approach to indicators through their Academic and Financial Plans and charter school contracts. Learn more at http://bit.ly/1WggOrL

About Our School

Principal | Charlene Hoe Grades | 4-12 808-235-9155 www.hakipuulearningcenter.com

64

students enrolled



of students are English language learners of students are eligible for Free or Reduced Lunch

of students receive Special Education services of students receiving Special Education services are in general education classes most of the day



Hakipu'u Learning Center PCS

45-720 Keaahala Road, Kaneohe, Hawaii | Oahu | Charter Schools

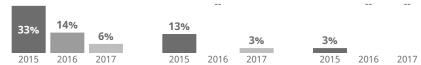
THE STRIVE HI SCHOOL PERFORMANCE REPORT is an annual snapshot of a school's performance on key indicators of student success. This report shows schools' progress on the Department and Board of Education's Strategic Plan and federally-required indicators under the Every Student Succeeds Act. These results help inform action for teachers, principals, community members, and other stakeholders.



How are students performing in each subject?

Measures the percent of students meeting the standard/who are proficient on state assessments.

Math Language Arts Science

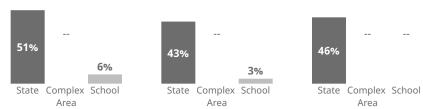




How are students performing compared to others?

Compares the percent of students meeting the standard/who are proficient on state assessments.

Language Arts Math Science





How are student subgroups performing?

High Needs: English learners, economically disadvantaged, and students receiving Special Education services. Non-High Needs: All other students.

Language Arts		Math		
	7%		4%	
Non-High Needs	High Needs	Non-High Needs	High Needs	of st
				Engl
Achievement gap: points		Achievement gap: points		to Er



students learning glish are on-track English language ficiency



How do students' progress compare to their peers'?

The Median Growth Percentile (MGP) shows the relative progress of the average student on state assessments. For example, an MGP of 60 means the average student performance was better than 60% of students that scored similarly on previous state assessments.

> Language Arts 2016: 25



How many students are prepared for transition?

- of 3rd graders read near, at, of students completed a or above grade level Career & Technical Education program by 12th grade of 8th graders read near, at, of students graduated 56% or above grade level on-time of 9th graders are promoted of students enrolled in to 10th grade on-time postsecondary institutions the fall after graduation

How many students missed 15 or more days of school this year?

2015 2016 2017 2017 State: 15% Complex Area: --



Do students feel safe at this school?

Measures student responses on the Safety dimension of the School Quality Survey.

How students feel about their safety



Our Students • Our Future • Our Promise

How do you measure how well a school is doing? In our estimation, it's more than scores on high-stakes tests.
Schools should show that they are supporting children along the educational pipeline toward college, career, and community readiness. Are our students attending school? Are they graduating? Are they graduating? Are they going to college? And how successfully are schools reducing the achievement gap between highneeds and non-high needs

The Strive HI Performance System was designed to account for these factors in student success. Initially created in 2013 by a U.S. Department of Education waiver from certain aspects of the former No Child Left Behind Act, Strive HI has been refocused by the goals and priorities of the 2017-2020 Department of Education and Board of Education Strategic Plan, the governing document for the public education system. Our Strategic Plan provides a common foundation of expectations and supports for public education, centering on closing the achievement gap to ensure equity and excellence in our schools.

Learn more at http://bit.ly/StriveHISystem

Hakipu'u Learning Center PCS

45-720 Keaahala Road, Kaneohe, Hawaii | Oahu | Charter Schools

Our Story

Hakipu'u Learning Center (HLC) is a multi-generational learning center infused with the Hawaiian core values. HLC works with and within the community to develop leaders and advocates; to expand knowledge, skills, aptitudes, and self-confidence; to level the playing field for success; to give families choices; and to host learning educational opportunities for students from early childhood through 12th grade, for families, and for the community at large.

HLC learners exemplify: a) 'Ike Maoli - Knows and practices the culture, values, and language; demonstrates deep knowledge and insight with Ko'olau as the piko extending/connecting to the broader global community; b) Mākaukau- Is prepared and ready for life; is equipped with foundational academic knowledge and life skills; applies these skills as a contributing member of a local, national, and global society; c) Mālama - Demonstrates/has kuleana for self/others; is a positive leader for 'ohana and community (locally, nationally, and globally); practices mālama 'āina; d) Ulu Mau - Is prepared for, demonstrates, and values life-long learning toward continuous growth; and e) Ha'aheo - Demonstrates a sense of positive self-esteem, responsibility, and pride in the HLC community from a foundation of humility.

The Strategic Plan

The Strategic Plan describes shared objectives for equity and excellence for every child. To measure progress on the Strategic Plan, we report on key statewide success indicators. These indicators represent the health of public education, focusing on those which have greatest impact on student success, as well as state and federal requirements. They do not comprehensively represent the diverse measures of success valued by our nearly 300 schools. Schools address their unique approach to indicators through their Academic and Financial Plans and charter school contracts. Learn more at http://bit.ly/1WggOrL

About Our School

Principal | Charlene Hoe Grades | 4-12 808-235-9155

www.hakipuulearningcenter.com

64

students enrolled



of students are English language learners of students are eligible for Free or Reduced Lunch

of students receive Special Education services of students receiving Special Education services are in general education classes most of the day